



Electromagnetic DC Metering Pump



Iwaki HRP metering pumps enable high-speed, accurate flow in a compact package. Designed specifically for OEM applications, the HRP pump has been sized for easy integration into many types of systems. Multiple control options including proportional, 1:1 digital pulse following, and simple start/stop control, combined with horizontal and vertical configurations enable the HRP pump to be customized for many applications.

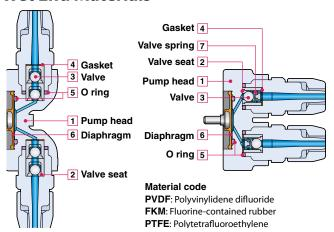
- **Reduce system size** Ultra-compact (4" x 2" x 3.5") design makes it easy to fit this pump into almost any system.
- Enhanced portability Available in 12 or 24 VDC allows for increased portability of your system.
- **Ease of Integration** From simple to sophisticated, internal or external control, HRP's 4 different integrated control options ensure a custom fit.
- **Simplify your fluid path** Vertical or horizontal porting configurations provide a smooth fluid path on every application.

Standard applications

- Sterilizing/Reprocessing Equipment
- Analytical Equipment
- Chemical Dosing
- Medical Devices
- Water Quality
- Car Wash



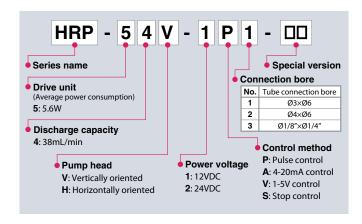
Wet End Materials



| Part | Material | Part | Material | | | | |
|--------------|-----------------|--|-----------|--|--|--|--|
| 1 Pump head | PVDF | 5 O-ring | FKM | | | | |
| 2 Valve seat | FKM | 6 Diaphragm | PTFE-EPDM | | | | |
| 3 Valve | Alumina Ceramic | 7 Valve spring | PEEK | | | | |
| 4 Gasket | PTFE | * Other materials available on request | | | | | |

HRP series

Model Identification



Specifications

| Model | Flow Rate ml/min | Max Discharge Pressure PSI (MPa) | Stroke rate spm | Tube connection | Power Voltage V | Power consumption W | Current A | Weight lbs (kg) |
|-------------|------------------|---|-----------------------|------------------------|-----------------------|---------------------|--------------|--------------------|
| HRP-54V/H-1 | 0.055 30 | 20 (0.2) | 0.700 | 1/8" x 1/4" | DC12 | F. C | 1.5 | 1.1 |
| HRP-54V/H-2 | 0.055 - 38 | 29 (0.2) | 0-720 | 3mm x 6mm 4mm x 6mm | DC24 | 5.6 | 1.0 | (0.5) |

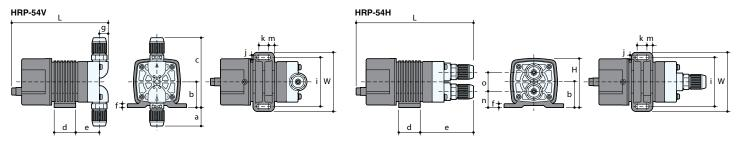
Liquid & ambient temperature 0 - 40°C

Allowable voltage deviation ±5% of rated voltage

Integrated Control Options

| | • | | |
|--------------|-----------------|--|---|
| Control type | Max Speed | Operation | Input signal |
| Pulse | 720 spm | 1 stroke per pulse (synchronous operation) | Dry contact or open collector |
| 4-20mA | 720 spm | 4-20 mA proportional to 0 -720 spm | Analog 4-20 mA DC |
| 1-5VDC | 720 spm | 1-5 VDC proportional to 0-720 spm | Voltage 1-5 VDC (Current capacity of 25 mA or more) |
| Start/Stop | 720 spm (fixed) | Pump stops during contact input | Dry contact or open collector |

Dimensions



Dimensions in mm (nominal)

| Model | W | Н | L | a | b | С | d | e | f | g | i | j | k | m | n | О |
|---------|----|--------|-------|------|----|------|------|------|---|-----|------|-----|----|---|------|------|
| HRP-54V | (2 | | (101) | (19) | 27 | (73) | 22.5 | (25) | 4 | 9.5 | 51.5 | 4.5 | 10 | 6 | | |
| HRP-54H | 62 | (51.5) | (122) | | 27 | | | 5(6) | 4 | | | | | | 17.2 | 19.6 |



IALT-00162.E July 2012

www.lwakiAmerica.com • www.lwakiCustomPumps.com

